

Introduction

The idea of working together with 20 students from different nations and continents gave me the idea to make a topic of the correlation between the imprint one experiences through the cultural environment and the architectural approach one develops from it.

The resulting task is by no means easy. The format of a workshop also provides little time. The focus was therefore more on the working process than on the presentable result.

The quality of the projects presented at the end of the workshop is due to the commitment of each and every individual, as well as the energetic group dynamics that carried us all.

It was a pleasure for Judith Augustinovic and me to accompany the students with our experience and knowledge and to support them in their working process.

Many thanks to Pierre Alain Croset, who gave us the opportunity of this collaboration.

Irmgard Frank February 2022



me and us in Space

Task

Human beings are oscillating in between individual and common needs like no other species. The perception of duality is very much linked to our ethnical and cultural heritage. These conditions are building the framework, they even prioritise our ambiguous needs, they shape our relations towards them.

Students are mostly lacking time and possibilities to question their proper environmental and genomic conditioning regarding architecture. The idea of the workshop is to deepen our consciousness for this universal, and at the same time unique ambiguity. The exercise consists in the manifestation of personal insights using architecture, a room, a building, a monument, using any kind of a built expression as a tool to express them.

The students were asked to figure out, what sort of room could materialize these ambiguous requirements. Each of them had to design a room, whose condition invites an individual to be by itself and at the same time offers the possibility to come together with others, to use the space as a common one.

Exercise

We started with a research and analysis – collected examples from one's own environment, personal cultural background. Everyone had to make a short presentation, explaining why these examples have been chosen. For example, a personal memory, a special association, a lovely encounter, etc.

Then step was to emerge ideas – give insights to their concept of life, values, like responsibility, likes and dislikes, show bias, etc. and try to use architecture and design to articulate them.

The design could be

- _ a room in a room
- _ a building in a context (within an ensemble, within landscape,...)
- _ transforming an existing room or building

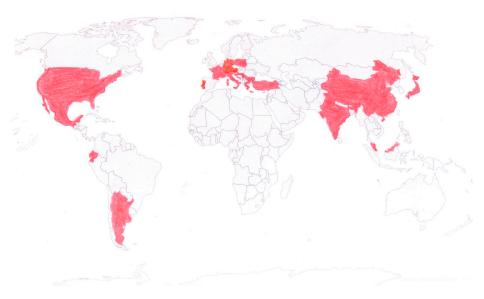
_ ...

Within the design process they had to trace and question their goal – where are we heading to? Which atmosphere and qualities do we want to create? What sort of shape, space, light, shadow, materialization, etc. are we looking for? Which qualities do represent my personal preferences regarding individual and common needs?

Beforehand

The students had to prepare themeselves, reflecting their own needs and get on track with their preferences. This prep was necessary to start immediately in the workshop. We supported them with text extracts and architectonic references.

Countries of origin of students, teachers and critics



Workshop leader Irmgard Frank with Judith Augustinovic (AUT)

Students
Tabea Fahr (USA/BRD.)
Mackenzie Bailey (USA)
Juliette Sainlez (FRA)
Katarina Misovic (SRB)
Christian Endara (ECU) Krzysztof Grzegorz Lichocik (POL) Alberto Gualdi (ITA)

Martina Curia (ITA) Mira Spasova (BUL) Federico Gangi (ITA) Eduardo Gamez Ruiz (MEX) Maria Luz Saldutti (ARG) Dipon Bose (IND) Fulya Basak Genc ((TUR)

Valentina de Bartolo (ITA) Toma Murtic (CRO) Mengyuan Li (CHN) Yi Xing Chow (MAS/JPN) Vanessa Hing Wai Fung (MAS) Aristoula Stergiou (GRE)







Schedule

Friday

students: research and presentation of their examples and reference projects

Saturday

students: continuing the research process and get into discussion

Monday

students: enter the design process (sketches, models, ...)

Tuesday

input – showing different possibilities of making models students: continuing the design process

Wednesday

students: design process in detail (models to prove proportion and light)

Thusday

input in form of examples of different presentation methods, design process in detail (materialization, renderings and / or collection of materials)

Friday

students: continuing the design process and work on the presentation

Saturday

students: presentation and discussion with invited critics



Impressions














Working with models











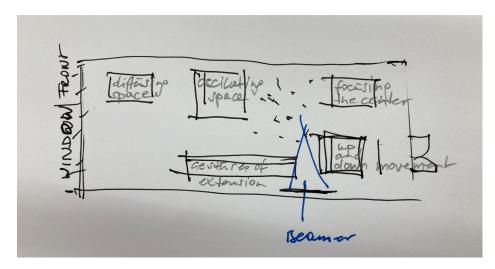
Final presentation

the following guests took part in the final critique:

Pierre Alain Croset Christian Gänshirt Elena Fontanella Claudia Mainardi Michaela Bassanelli Gennaro Postiglione Antonio Carvalho



Set upTerms, each defining a spatial characteristic, helped us divide the projects into groups and organize the presentation within a tight schedule.







	P
	DIFFUSING SPACE
	Maria Luz Saldutti / Argentina under the tree " The
	Aristoula Stergiou / Greece
_	Federico Gangi / Italy
	OSCILLATING SPACE
	Tabea Fahr / Germany, US
	Mackenzie Bailey / US lichte Welstons truthish
	Juliette Sainlez / France
	Martina Curia / Italy
	FOCUSING THE CENTER
	Vanessa Hing Wai Fung / Malaysia
_	Dipon Bose / India
	Toma Murtic / Croatia generalization
	Mengyuan Li / China
	Eduardo Gamez Ruiz / Mexico
2	V
	UP & DOWN MOVEMENT Professione Tanade
_	Katarina Misovic / Serbia
	Krzysztof Grzegorz Lichocik / Poland
7	Valentina de Bartolo & Christian Endara
4	
	GESTURES OF EXTENSION
-	Fulya Basak Genc / Turkey
1	Yl Xing, Chow / Malaysia
THE THE	Mira Spasova / Bulgaria
_	Alberto Gualdi / Italy
4	

Diffusing space Project _ Maria Luz Saldutti

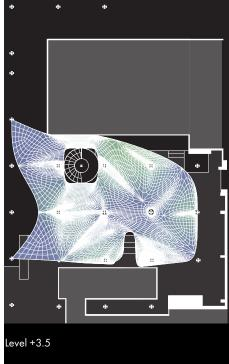




Oscilating space
Project _ Mackenzie Bailey









Focusing the center
Project _ Eduardo Gamez Ruiz

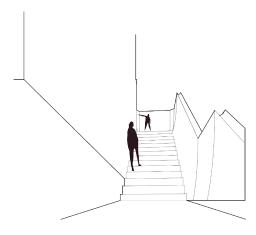






Up and down movementProject _ Krzysztof Grzegorz Lichocik





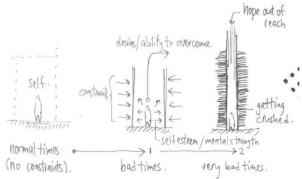


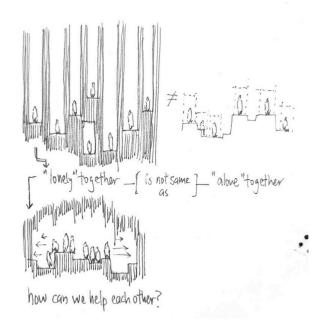


Gestures of extension

Project _ Yi Xing Chow







This booklet is intended as an invitation to have a closer look to each of the individual booklets of the students.



